P6 Home Learning

Tuesday 23rd February

Morning Starter Activity Grid (20-30 mins) Choose a different activity each day.

CREATE Glasgow — Choose an activity that interests you.

https://www.youtube.com/watch?v=Ja5sH75jlwM

ST.

R.

S. Contraction of the contractio

R. I

STATE OF THE PARTY OF THE PARTY

A STATE OF THE STA

Report of the second of the se

8

R. I

STATE OF THE PARTY OF THE PARTY

Scratch — Coding. https://scratch.mit.edu/

Pobble 365 — Create your own story or complete the tasks connected. https://www.pobble365.com/

Animal Cam — Choose an animal, watch the webcam for 20 minutes each morning and write a diary entry to describe what the animal is doing at that time.

https://www.edinburghzoo.org.uk/webcams/panda-cam/

National Geographic Kids — Explore this website, find something that interests you and read the information for 20 minutes. https://www.natgeokids.com/uk/

Nasa Kids — Explore this website and find something that interests you. https://www.nasa.gov/kidsclub/index.html or https://www.nasa.gov/

Hit the Button — Multiplication and division game.

https://www.topmarks.co.uk/maths-games/hit-the-button

HWB – Jo Wicks



Self and the self

Service Servic

A STATE OF THE STA

Sell sells

https://www.youtube.com/channel/UCAxWIXTOiEJoOTYIRfn6rYQ



Literacy — Boggle How many words can you make from the grid below? You get points per letter. Rat = 3, Seat = 4, etc. The bigger the word, the better your score. The letters do not need to be next to each other. How many points can you make all together? Can you beat your classmates? Good luck!

Literacy — Reading Comprehension Dahl

The Loch Ness Monster

The Legend of Loch Ness


The Loch Ness monster, famously known as Nessie, is said to live in the deep, murky waters of Loch Ness. The loch is the second largest in Scotland and holds more water than all of the lakes and rivers of England and Wales combined. Part of the loch is 812ft deep and it has been named Nessie's Lair.

The first story of Nessie, the monster in the loch, dates back to AD 565. A monk called Columba was on a pilgrimage to Scotland and as he was about to cross Loch Ness, he encountered a giant 'water beast' coming out of the water. Legend tells that Columba said a prayer and scared the monster off.

Fact or Fiction?

S. Contraction of the contractio

Nobody has ever proved Nessie to be real. However, there have been over 1000 sightings since the legend began; there is even an official website to report a sighting. Three people have already spotted Nessie in 2017 and they have photographic evidence. Over a million tourists visit the loch every year to try and spot the famous monster.



The Loch Ness Monster Questions 1. Write two pieces of information about Loch Ness. 2. In AD 565, why was Nessie referred to as the monster in the loch? 3. What do you think Columba saw in the loch? 4. Why is Nessie important for Scottish tourism? 5. Which word in the text tells the reader Steven Feltham stayed awake for a long time? 6. Draw a line to match the date to the hoax information. 2012 Nessie was spotted in a satellite image. 1935 A skipper said there was a hump in the water. 1934 The surgeon's photo became world-famous. 2014 The famous surgeon's photograph was uncovered as a hoax. 1974 A hunter said he found Nessie's footprints. 7. Why did the first official search begin in 1934? Does Nessie exist? Give a reason for your answer. 9. After Operation Deepscan, give two reasons why people might think Nessie exists? The Loch Ness Monster 10. Write three facts you have learnt about the Loch Ness monster. Challenge You have a photograph of the Loch Ness monster and are about to become world-famous. Write a diary entry about your discovery. Think about how people will react to your news, will they believe you?

Seuss & Walliams

The Loch Ness Monster

The Legend of Loch Ness

The Loch Ness monster, known as Nessie, is said to live in the deep, murky waters of Loch Ness. Loch is a Scottish word for lake. Loch Ness is located in the Highlands of Scotland next to the town of Inverness. The loch is the second largest in Scotland. The deepest part is 812ft and it has been named Nessie's Lair.

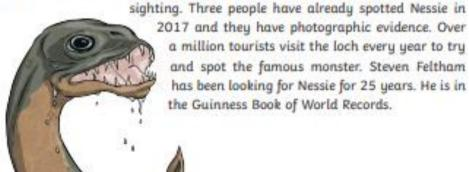
The first story of Nessie, the monster in the loch, dates back to AD 565. A monk called Columba encountered a giant 'water beast' coming out of Loch Ness. Legend tells that Columba said a prayer and scared the monster off.

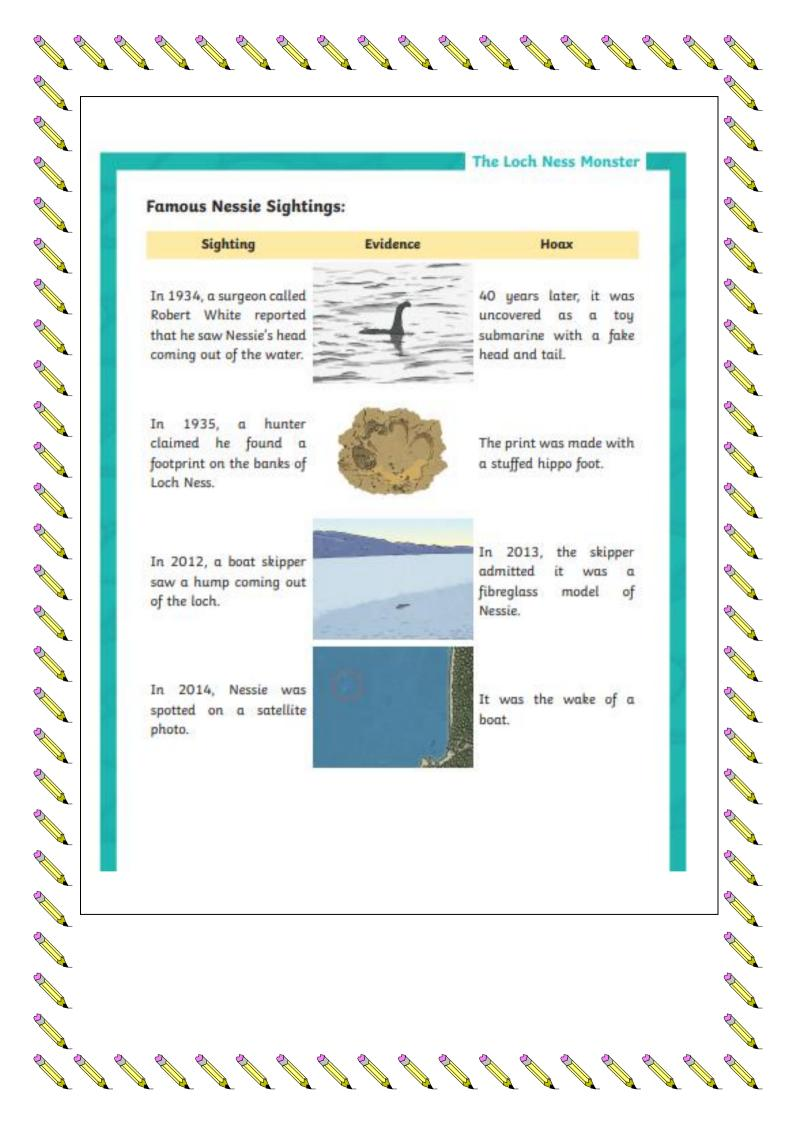
Believe It or Not?

- · Some scientists think that Nessie was a marine dinosaur.
- . There are over 200 000 Internet searches for Nessie every month.
- · Nessie has her own fan club.
- · The largest search for the monster cost £1 million.
- · Even Scooby Doo has tried to find Nessie he too was unsuccessful!

Fact or Fiction?

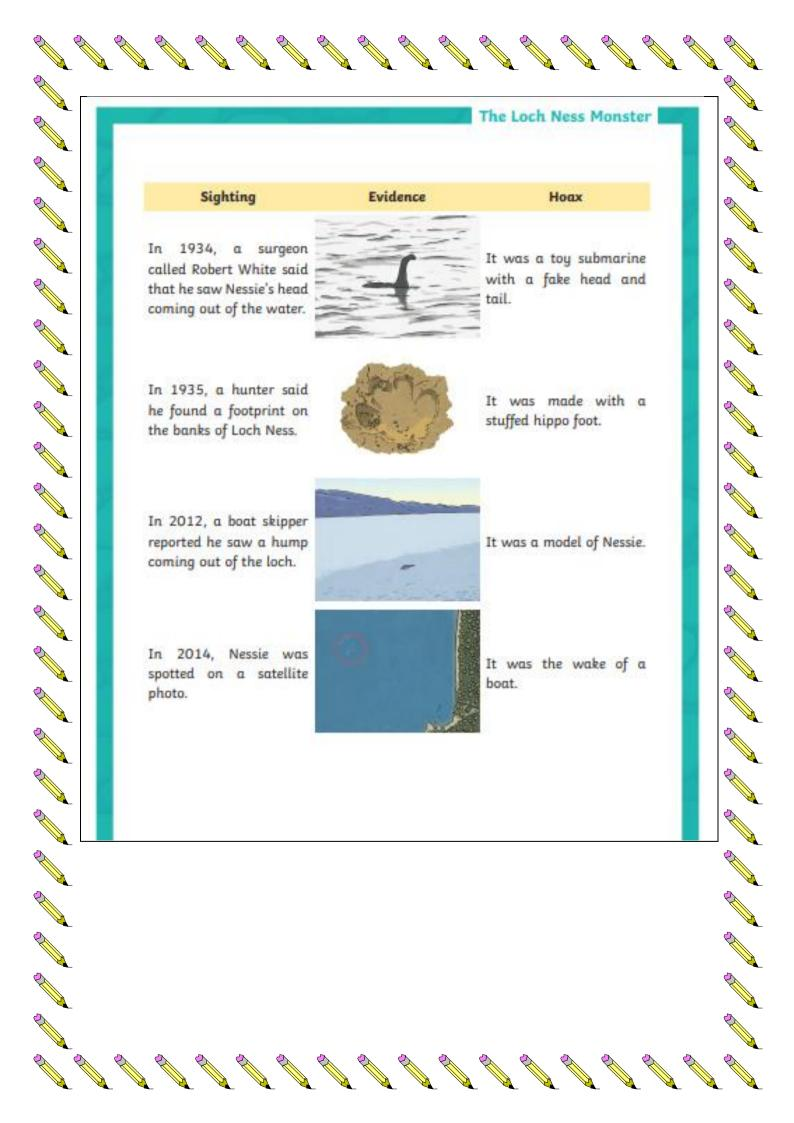
Nobody has ever proved Nessie to be real. However, there have been over 1000 sightings since the legend began; there is even an official website to report a



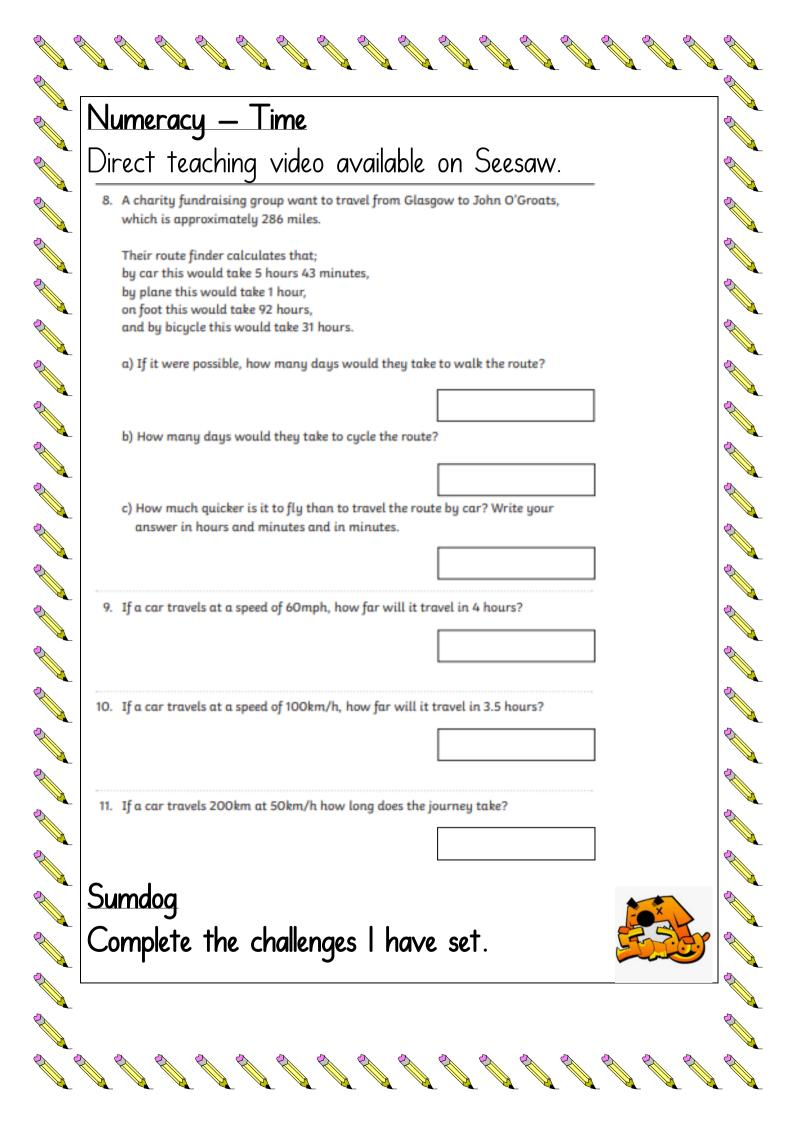


The Loch Ness Monster Questions Where is Loch Ness? Complete the sentence. The deepest part of the loch is known as _____ What is a lair? 4. What two adjectives were used to describe the loch? When did the legend of Nessie begin and why? 6. What do you think Columba saw in the loch? 7. Why do people lie about seeing Nessie? 8. Do you think Nessie exists? Give a reason for your answer. 9. Draw a line to match the date to the hoax information. S S 2012 Nessie was spotted on a satellite image. 1935 A skipper said there was a hump in the water. 1934 The surgeon's photo became world-famous. 2014 A hunter said he found Nessie's footprint. 10. Write three facts you have learnt about the Loch Ness monster. Challenge You have a photograph of the Loch Ness monster and are about to become world-famous. Write a diary entry about your discovery and draw a picture of your photograph.

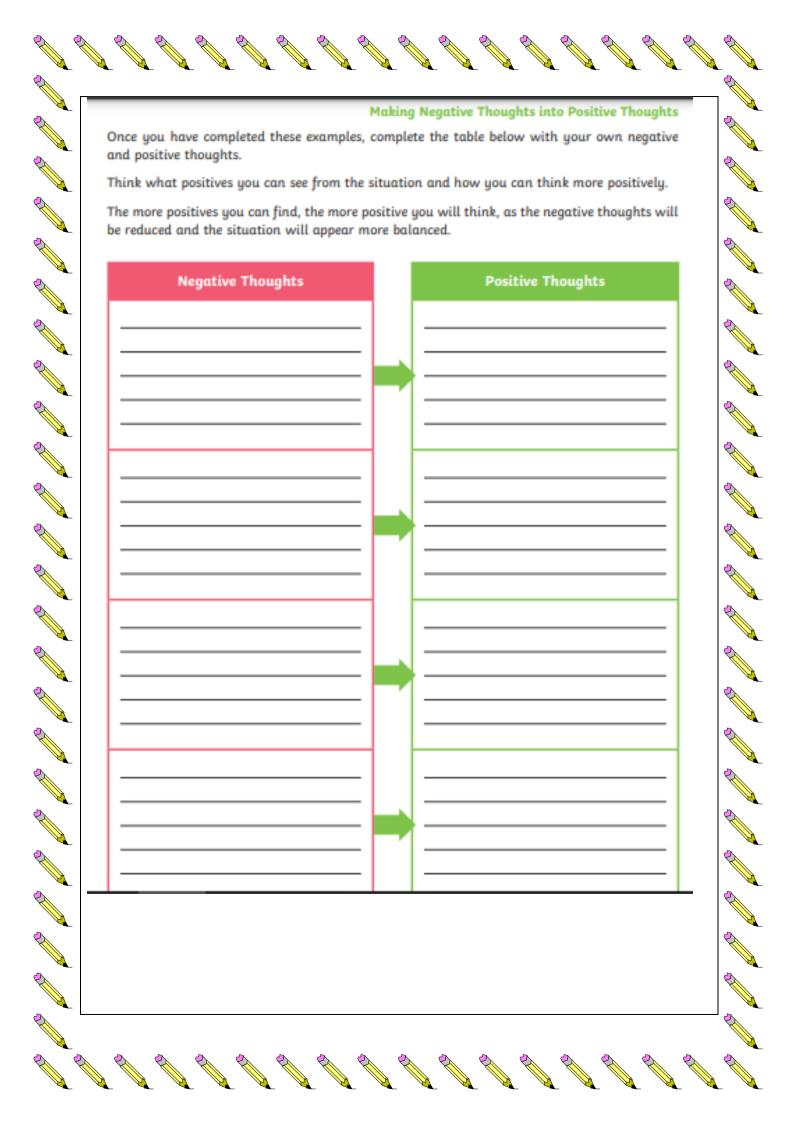
Donaldson The Loch Ness Monster S S The Legend of Loch Ness The Loch Ness monster, Nessie, is said to live in the deep, dark waters of Loch Ness, Scotland. Loch is a Scottish word for lake. The story of Nessie was said to have started in AD 565. A monk called Columba saw a giant 'water S S beast' coming out of the water. He said a prayer to scare the monster away. Believe It or Not? · Some scientists think that Nessie was a dinosaur. · Part of the loch is 812ft deep. It has been named Nessie's Lair. There are over 200 000 Internet searches for Nessie every month. Nessie has her own fan club. · Even Scooby Doo has tried to find Nessie! S S Fact or Fiction? Nobody has ever proved Nessie to be real. However, there have been over 1000 sightings since the legend began. Three people have already spotted Nessie in 2017! Over one million people visit the loch every year to try and spot the famous monster. **Famous Nessie Sightings:**



The Loch Ness Monster Questions 1. Where is Loch Ness? Loch Ness is 2. What is a loch? a river a lake a sea 3. What two adjectives are used to describe the loch? 4. True or false. Nessie was first spotted in 1565. The loch is 812ft deep. Loch Ness is in England. Three people have spotted Nessie in 2017. 5. Why did people lie about seeing Nessie? 6. What did Robert White say he saw in the water? 7. Do you think Nessie is real? Give a reason for your answer. 8. Write two facts that you have learnt about the Loch Ness monster. Challenge Write about the day you saw Nessie.



HWB — Positive Thinking **Making Negative Thoughts into Positive Thoughts** Often, we think negatively about a situation or an event that has happened or is about to happen. When we think negatively, we are likely to carry on thinking negatively, which helps to make the thought more powerful. When this happens, it is really difficult to find positive thoughts. This can lead to a one-sided view of a situation or event which is often not a true September 1 Please complete the table below so you can see how you can change negative thoughts into positive thoughts. Negative Thoughts Positive Thoughts My friends don't like me anymore Some of my friends can't go to the because I can't go to the party on party either so we could meet up on Saturday night. Sunday instead. I am not good at maths because I only got 16 out of 20 correct in my test. I don't want to move house as I won't make any new friends and I will S S be lonelu. My new school won't be as good as my current school.



Technology **Digital Technology Challenges** P5-7 CODING **MATHS & NUMERACY** ART AND DESIGN **OTHER** Chrome Music Lab WordArt.com <u>Sumdog</u> <u>FotoFlexer</u> Tynker Visit 'Sumdog' for lots of fantastic, skill-based Visit this online drawing Get coding on the Tynker Create beautiful word Experiment with creating website. You can create cloud art about someone editor and photo editor your own songs and games, skins, animations or something. activities tunes. and more! <u>Scratch</u> Typing Club Microsoft Excel <u>PhotoPea</u> A Google A Day Learn touch typing skills Similar to Photoshop, but Can you solve the puzzle Get onto Scratch -Can you create a table explore and edit games. with this excellent with data and a graph? free-want to enhance using Google? What can you make? resource. Access via Microsoft your skills? This is the Teams app in GLOW place to go! Code.org Epic!/Audible **Mecabricks** Pivot Animator **Minecraft** Visit code.org. Sign up for a free trial of Visit this Lego-like website. Download a free copy Download/install Have a go at the Hour of Epic! Books or Audible. Use the workshop tab. and create your own Minecraft Education Code Challenge. Free audio books for a to build different stick man animation. Edition. Take part in some limited time. creations. of the challenges. Kodu Microsoft Publisher Top Marks Poster My Wall www.typerush.com/ Visit this excellent coding Create a poster, flyer, Lots of fantastic games Create an amazina Compete against others to type as fast as you website to download newsletter and much for free. poster about any subject. software and create your can! more. own game. Access via Microsoft Teams app in GLOW Art CUTE . FUN . STEP by STEP DrawSoCute - Drawing tutorial. Choose an activity that interests you.

https://www.youtube.com/channel/UC3dEvA1is6-

O_yuei9iCdEw

