GDSS

5 Outdoor games to help your child with rhymes

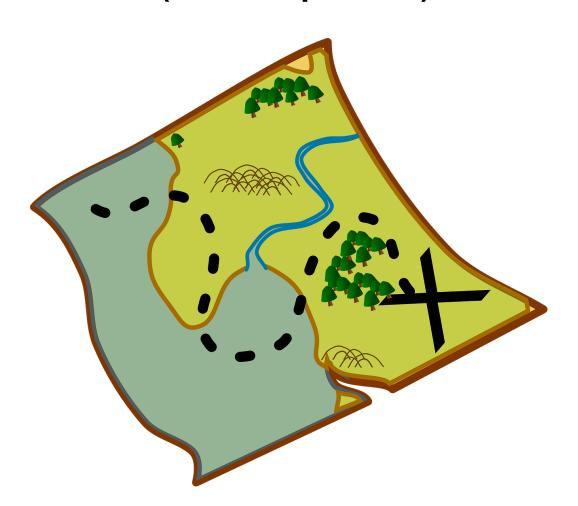


Why rhyme helps your child with reading and spelling

- Rhyme helps children understand the rhythm of language.
- 2. It helps children notice different sounds within words which helps when they read and spell.
- 3. It improves their listening skills, memory and concentration. Plus, it is fun.

1. Rhyming Treasure Hunt

Hide objects or pictures outside (or inside)
Tell the child to find the thing that rhymes with a word. e.g.
tall (find doll) or moon (find spoon)

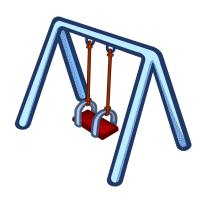


2. Rhyming Run

Shout out a word and the child has to run to the correct object outdoors. e.g. say 'power' - child runs to flower say 'king' - child runs to swing say 'me' - child runs to tree etc.







3. Rhyming Statues

Children run on the spot or jump or do scissor jumps. Say pairs of words that rhyme e.g. fan/ran, skip/lip, fan/pan etc.


Periodically say pairs that don't rhyme e.g. cat/can and the child has to freeze like a statue.




4. Rhyming I Spy

On a walk, say to your child I spy with my little eye something that rhymes with 'pop' And the child points to shop Some further examples -

Some further examples sorry/lorry, mouse/house, third/bird, can/man, fog/ dog, hat/cat, fuss/bus





5. Rhyming Hopscotch

Draw a hopscotch grid with chalk. Put a small object in each box e.g. key, train, car, ball etc.

Child throws a stone and hops to the correct square. Then thinks up words that rhyme with the object. Accept nonsense words too as they still understand the concept.

